



CONTENTS

2	U∩+	topics
~	ПО	TODICS

- Portfolio activity
- Spotlight
- Fund performance
- Asset allocation changes
- Investment outlook
- Hear more from the team

This document is published by Rathbones Asset Management Limited and should not be taken as financial advice or a recommendation for the purchase or sale of any investment. Any views expressed are subject to change without notice and Rathbones accepts no liability for any loss arising directly or independently from any use of this document. The value of your investment can go down as well as up and you could get back less than your original investment.

HOT TOPICS

MARKETS HOT TOPICS (MACROECONOMIC)

This information reflects our general views and should not be taken as a recommendation or advice as to how a specific market is likely to perform.

COMING UP TRUMP


Donald Trump's electoral win triggered a surge in American stocks, bonds and the currency as investors bought into the prospect for lower taxes, lessened regulation and a pro-growth agenda. This moderated somewhat in the final days of the year, likely because of people cashing in profits after another year of 25% gains in US stocks, but also as inflation concerns rose to the fore once again and government bond yields rebounded sharply.

There's a risk that Trump's touted policies (big tariffs on trade, big tax cuts for households and businesses, and a clampdown on both legal and illegal immigration) will send inflation higher. However, we think people are putting too much weight on these areas and ignoring his ambitions on slashing government spending. Trump often talks big at the outset, only to negotiate a compromise at the end. To that end, some of the tariffs may be much smaller or not happen at all. Similarly, tax cuts may not be as large as some hope. But if he and "First Buddy" Elon Musk's Department of Government Efficiency manage to slash a significant amount of federal spending, the tax-cuts' net effect on inflation may be negligible.

We're particularly impressed with nomination of billionaire hedge fund CEO and one-time Democrat Scott Bessent as Treasury Secretary (the job currently held by former US Federal Reserve Chair Janet Yellen). He's eminently qualified for the top finance job and many investors see him as a restraining force for the administration, one that could smooth the sharp edges of other members. Bessent has spoken of a "3-3-3" strategy: halving the federal budget deficit to 3% of GDP by 2028, growing the economy by 3% a year through deregulation and privatisation, and increasing US oil production by 3 million barrels a day.

Hitting these targets could be a tough ask, but the strategy seems positive for the US economy: a focus on growth, tighter finances, less bureaucracy, more private enterprise and cheaper energy. We think US inflation is likely to remain in its current band: between 2% and 3%. Not quite low enough for the central bank to claim victory and not high enough to cause serious panic. Just constant low-level anxiety throughout the year. But that would leave room for the Fed to cut rates.

We think this sort of situation should allow a broadening of American stock market performance beyond the handful of massive technology companies at the top of the index. Solid economic growth, steadily falling rates and a reduction in regulation should boost smaller US companies as well.



BOND YIELDS

Right now, however, bond investors around the world are definitely rattled. After a short-lived and aggressive drop for most major government bond yields in November, a swift reversal sent prices lower and yields rocketing again. The concerns appear to centre on the spendthrift ways of most advanced nation governments, but particularly the US, which is the bellwether bond market. The rampant American economy, which continues to outdo forecasts, and stickier inflation of late, also haven't been good for bondholders' nerves.

The US and UK 10-year yields were 4.6% by the end of the year, up roughly a full percentage point from their recent lows. Even Germany, which shares none of its peers' fiscal imprudence, has suffered a substantial rise in its bond yields.

US 10-YEAR TREASURY YIELD SETS THE TREND FOR ALL



Source: FactSet; data to 10 January

The big question for 2025 is the same as it was in 2024: how much will central banks be able to cut interest rates in the face of strong economic growth in the US and stubborn inflation virtually everywhere? As 2025 dawns, the prevailing answer is just one quarter-percentage-point reduction by July – if that.

As Trump's inauguration has approached, hopes have steadily faded for cuts to the Fed's overnight interest rate. One thing to note is that this isn't a new thing: yields were very volatile for all of 2024 as expectations for rate cuts have ebbed and flowed. They surged higher in the first half of the year on concerns that the Fed's rate-cut plans would be upended by strong economic growth and rising inflation. They then sunk back significantly when the panic subsided. Sound familiar?

BRITISH EXCEPTIONALISM

The UK wasn't the only country to suffer a bond market sell-off in the past few months, but it was by far the hardest hit. Very long-dated 30-year government bonds jumped to heights not seen since the 1990s. The increased borrowing costs across all maturities may have vaporised the headroom between what the government expects to receive in taxes and how much it will spend. Yield spikes have caused angst about UK government finances several times over the past five years, only for the problem to melt away when panic and yields subsided.

If US central bank interest rates fall back, as most investors expect, then you would expect UK yields to recede with them. Let's hope the same happens this time as well. If not, greater borrowing costs may force the government to tighten policy to meet its fiscal rules. It's got until 26 March when the Office for Budget Responsibility gives its verdict on the rules — bond yields could easily move another half of a percentage point (in either direction!) between now and then.

Yet that's only one of Britain's pressing concerns: the other is a distinct lack of GDP growth. The economy has ebbed relentlessly since Labour took power, hitting 0% in the third quarter. We had been concerned about the increasing chance of a UK recession for some time and now it seems the chorus is growing broader. The major risk, as we see it, is stagnant economic growth and above target inflation and high unemployment. Some may call that stagflation. Inflation climbed back up to 2.6% in November as housing costs, utility bills and prices for package holidays, cinema tickets and pets all rose. The December figure, released after year-end, eased to 2.5%. Most helpful, however, was that it showed a big drop in services inflation — essentially anything that isn't a physical product. Persistently between 5% and 6%, the problem child is now closer to 4% than it is to 5%. If that trend continues it will help dampen those UK stagflation fears.

If inflation does remain above target despite an economic contraction, it would make it extremely difficult for the Bank of England to cut interest rates in support of the economy, because that would worsen inflation. It would also send government bond prices lower (so yields higher) because higher inflation would mean investors demanding a greater return to offset that reduction in the value of their coupons. This would make it even harder for the already cash-strapped government to boost the ailing economy too.

6%

The percentage of GDP that US government is spending more than it receives in taxes.

5.35%

The 30-year UK government bond yield is at its highest since July 1998.





PORTFOLIO ACTIVITY

Key purchases/additions

New Zealand Govt 3% 04/20/2029 (purchase)

EIB 2.75% 01/16/2034 (purchase)

UK Gilt 0.875% 07/31/2033 (addition)

AstraZeneca (purchase)

Unilever (purchase)

Source: Rathbones

With the gold price flying high, we sold a large amount of our investment in the iShares Physical Gold ETF. The yellow stuff hit a record high of \$2,787 a troy ounce in October and has remained elevated. In context, that's 35% higher than where it started the year and 84% higher than the eve of the pandemic. Gold is a black box. It has no yield, so is completely at the whim of supply and demand. This demand spans everything from bolstered middle classes in populous nations like India that culturally like gold, to industrial demand for the best noncorrosive conductor on earth and central banks buying up bullion. And there are of course also investors like us who buy it as a diversifier, helping to provide protection against sudden economic shocks. Gold has long been a safe haven for people when financial markets get rocked, so it's useful to have a small allocation in a portfolio. However, when weighed against its current price, we think it's best to take the cash now. Especially as holding it means you go without the going interest rate, which is currently between 4% and 5%. We think it makes sense to hold safe government bonds and take the income.

Given investors' concerns about the large government deficits being run in the US and UK, early in the quarter we decided it was prudent to spread our government bond exposure a bit further afield. We looked for nations that have a better handle on their finances.

Key sales/trims

iShares Physical Gold ETF (trim)

US Treasury 2.25% 05/15/2041 (sale)

UK Gilt 1.75% 09/07/2037 (sale)

EIB 1.35% 02/14/2031 (sale)

Charles Schwab (sale)

SPENDTHRIFT GOVERNMENTS ARE BECOMING MORE OF A RISK, BUT SOME BUCK THE TREND Government deficit/surplus as percentage of GDP



Source: IMF; data is general government net lending/borrowing and doesn't include Trump policies

We sold our US Treasury 2.25% 2041 and UK Treasury 1.75% 2037 bonds. We replaced them with the euro-denominated European Investment Bank 2.75% 2034, which is more geared to German bond yields. There are no deficit problems with the well-capitalised supranational development bank and, given Europe's fading inflationary pressures, rate cuts appear more assured on the Continent (which would boost the price of these bonds). We also bought New Zealand Government 3% 2029 bonds because we felt it was a good yield and the country is making strong strides to reduce its public spending deficit (as you can see from the chart). We also locked in the sterling value of our Kiwi and European bonds at October's exchange rate by 'hedging' the currency. This means that we won't suffer losses if the pound rises further against those currencies. The flipside of this hedge is that we won't make money if the opposite happens.

As yields continued to rise in the final months of the year, we added back some of our US Treasury 1.875% 2032 and UK Treasury 0.875% 2033, 1.5% 2053 and 4.25% 2034 at higher yields.

We added several new companies to our portfolio over the quarter. The first was UK pharmaceutical AstraZeneca. The share price was beaten down by fears that its sales in China could slow, in part impacted by allegations of corruption in its Chinese division, but we think the impact of this is overdone. China accounts for about 13% of Astra's sales; its biggest market is actually the US, where it makes and researches drugs in 17 sites across several states. Astra is a truly global operator, with 28 manufacturing sites in 16 countries, so it should also be sheltered from Trump's tariffs.

Another quality UK-listed global business that we added this quarter was Unilever. This business owns household brands that sell for a premium the world over. Well diversified in products, with ice cream, shampoo, cleaning products and food, it's also well diversified across the Americas, Europe and emerging markets. The business is partway through a push to streamline its product range, focusing its efforts to increase its profitability.

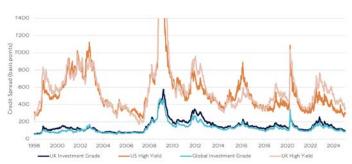
We got into private equity as well, although we decided it was better to buy the PE operator itself, rather than invest in one of their funds. Private equity funds are expensive! So where the opportunity exists to take a cut of those fees, along with investing alongside the fundholders, we thought it made sense. The company we chose was KKR & Co, which has a strong pedigree and is one of the largest listed PE firms. Private equity is another area that should benefit from a pro-business US administration and lower interest rates: it makes it easier for high-cashflow businesses to pull off lucrative leveraged buyouts and it increases the value of exits from successful start-ups. While best known for private equity, KKR actually has a much broader business, including insurance, infrastructure funding and capital markets work.

We sold US investment platform Charles Schwab as the business faced a number of challenges, including a change in management team, a retreat from its banking services that would impact its longer-term profitability, and ongoing pressure on its trading commissions. We used the cash to buy KKR.

In November, after Trump's election win, we used the market strength to take some profits from US investment bank Morgan Stanley, Canadian e-commerce platform Shopify and US high-end computer chip designer Nvidia.

Finally, we sold some of our corporate bonds. Optimism about the future and little concern that defaults may rise has left global corporate credit spreads at multi-decade lows. You can see from the chart that these spreads, or extra return above government bonds to compensate for the risk of default, are extremely low. Unlike stock prices, which theoretically can go as high as shareholders are willing to pay, bond prices have a ceiling. That's because there comes a point where you will be getting the same yield from a company as you do from a safe-haven nation. We're not at the ceiling yet, but we're very close, so we took the opportunity to sell our sterling denominated investment grade American investment bank Goldman Sachs 1.875% 2030 and unrated UK builders' merchant Travis Perkins 3.75% 2026 bonds.

CORPORATE BOND SPREADS ARE EXTREMELY LOW



Source: FactSet; data 1 Jan 1998 to 10 Jan 2024; US High Yield peaks at 2,147bps on 15 Dec 2008, UK HY peaks at 2,585 on 1 Apr 2009

SPOTLIGHT

IN THIS QUARTER, THE SPOTLIGHT IS ON OUR SHOPIFY AND UNILEVER HOLDINGS.





SHOPIFY

- Leading e-commerce enablement and infrastructure platform,
 providing an online cloud-based ecosystem for brands and
 retailers, with its software used for payment processing,
 website building and shipping
- Shopify focusses on serving small and medium-sized businesses, offering unique solutions which help reduce the barriers and costs to move online
- E-commerce is growing meaningfully, catalysed by the pandemic, with a large, fairly unpenetrated addressable market, and Shopify is a one-stop shop for businesses aiming to move online
- Strategic partnerships with companies such as Facebook increase repeat sales via subscription services
- Its product breadth, ease of use and scale are distinct competitive advantages that provide Shopify with a strong moat and will continue to fuel growth

UNILEVER

- Largest global producer of household and personal products such as laundry detergents and deodorant, offering well-known iconic brands such as Dove, Hellmann's, Persil, and Vaseline
- Unilever has a well-diversified product-mix as well as geographic exposure, which includes a growing presence in emerging markets
- It is in the early stages of implementing a multi-year turnaround to unlock the growth potential of its portfolio, with the recently appointed new CEO well positioned to drive this change, bringing extensive experience in the consumer goods industry and a fresh perspective
- The business has undergone a reorganization to simplify and refocus the portfolio, with the opportunity to boost growth through more effective brand management. One example of this is the decision to sell its Ice Cream segment
- The stock has a defensive element to it, alongside predictable cashflow generation and an attractive return on capital

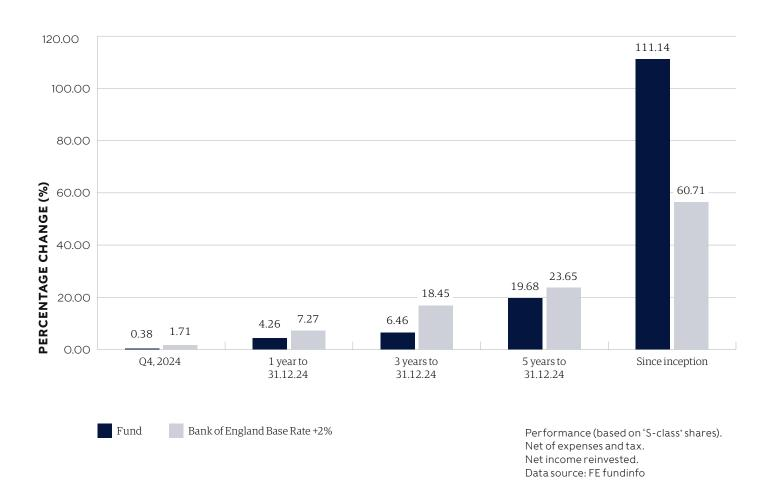
The specific securities identified and described do not represent all of the securities purchased, sold, or recommended for the portfolio, and no assumptions should be made that the securities identified and discussed were or will be profitable.

All use of company logos, images or trademarks in this presentation are for reference purposes only.



FUND PERFORMANCE

RATHBONE TOTAL RETURN FUND — QUARTER 4 2024



12-month rolling performance					
Year to:	End Dec 2024	End Dec 2023	End Dec 2022	End Dec 2021	End Dec 2020
Total Return	+4.26%	+7.11%	-4.67%	+7.00%	+5.06%
Bank of England Base Rate +2%	+7.27%	+6.73%	+3.47%	+2.11%	+2.23%
Annual calendar performance					
Calendar year	2024	2023	2022	2021	2020
Total Return	+4.26%	+7.11%	-4.67%	+7.00%	+5.06%
Bank of England Base Rate +2%	+7.27%	+6.73%	+3.47%	+2.11%	+2.23%

Price performance based upon bid to bid prior to 21 January 2019 and single price (mid) thereafter. Past performance should not be seen as an indication of future performance. The value of investments and the income from them may go down as well as up and you may not get back your original investment.

Top performers (%)			Bottom performers (%)			
Holding	Performance	Contribution	Holding	Performance	Contribution	
Shopify	+42.10	+0.20	Estée Lauder	-18.89	-0.07	
Charles Schwab	+33.13	+0.17	Eurofins Scientific	-16.83	-0.08	
Salesforce	+30.97	+0.14	SSE	-14.67	-0.08	
Morgan Stanley	+30.06	+0.16	American Tower	-13.89	-0.08	
Amazon	+25.39	+0.15	AIA Group	-13.43	-0.08	

Note: Top and bottom performers are taken from the list of all holdings of O.25% and above of the portfolio. Performance and contribution data shown above is based on unhedged GBP capital returns.

Source: Rathbones

In contrast to the third quarter, government bonds held back our returns in the final quarter of the year as yields in the US, Europe and UK surged. While the US Federal Reserve (Fed) cut its benchmark interest rate by a quarter of a percentage point to the range of 4.25-4.50% in December as expected, investors felt a mood change. The Fed's rate-setting committee signalled it expects to make just over half a percentage point of cuts in 2025; in September it thought it would make almost double that. If benchmark rates remain higher for longer, it reduces the value of bonds because their fixed returns become less attractive compared with cash in the bank that can be withdrawn at any time. We think government bonds offer an attractive yield along with providing portfolio insurance should stock markets and economic growth falter, so we added to them on weakness.

Here in the UK, government bond yields rose markedly before and after the October Budget, partly in sympathy with US bonds and partly because investors took the announcements poorly. In particular, the government's decision to issue more gilts than expected sent prices lower (and therefore pushed yields higher). We think the risk of a British recession has risen, which makes bonds a more attractive prospect, especially given yields are back near multi-decade highs. We bought and sold throughout the quarter as yields fluctuated, ending up with a slightly larger holding than when Q4 started.

A number of our companies reported strong results during quarter and rallied into the end of the year. These included e-commerce platform Shopify, American lender and investment bank Morgan Stanley, sales tool Salesforce, search giant Alphabet and e-commerce titan Amazon. It wasn't just American names either, with good performance coming from Japanese media and

electronics creator Sony, computer chip manufacturer Taiwan Semiconductor Manufacturing Company, Singaporean bank DBS Group and London Stock Exchange.

A key detractor from our performance was US-listed cosmetics company Estée Lauder. Investors were already very negative on the company due to slowing Chinese economic growth (about a quarter of the business's sales are made there). Tepid results and cautious forecasts for 2025 sales drove a further sell-off. We think they — along with other names in our portfolio which have exposure to China — should benefit from a stabilisation in Chinese markets. While this may not be imminent, we now feel valuations have overly discounted this weakness. It's interesting to note that mainland-listed Chinese stocks posted the third-highest return of any major stock market in 2024 (behind the US and Japan) after a huge rally in the fourth quarter. Perhaps suggesting that the locals are more optimistic.

Our Diversifiers did a useful job for us in the quarter. These are investments whose prices tend to move very differently to stock markets yet are less easily traded than government and very high-quality corporate bonds (what we call Liquidity assets). One of these Diversifiers is the Société Générale US Rates Volatility structured product, a contract with an investment bank that benefits from increased price movement in US government bond yields. This perfectly summed up the quarter: big moves in both directions (mostly up). This meant we made good returns on this investment. Another volatility-based structured product that performed well was the JPMorgan 5.13% Dispersion contract which does well when the prices of an underlying basket of American stocks are more volatile than the price of the S&P 500.

ASSET ALLOCATION CHANGES

Asset allocation split	30.09.24	31.12.24	% Change		12 month change
Liquid assets (10%-50%)	42.6%	42.6% <>	0.0%	~	-0.3%
Equity-type risk (20%-60%)	44.2%	45.4% ^	1.2%	^	0.9%
Diversifiers (0%-50%)	13.2%	12.0% 🗸	-1.2%	~	-0.6%

 $For more information on our liquidity, equity-type \ risk \ and \ diversifiers \ (LED) \ risk \ framework, please \ consult \ our \ investor \ brochure.$

Asset class split	30.09.24	31.12.24	% Change		12 month change
Equities	35.0%	37.7%	2.7%	^	3.2%
UK US Europe Japan Asia ex-Japan Emerging Markets Global	6.1% 20.8% 4.1% 1.0% 1.1% 0.0% 1.8%	7.5% 22.2% 4.0% 1.2% 1.1% 0.0% 1.9%	1.4% 1.3% -0.2% 0.1% 0.0% 0.0% 0.1%		1.7% 1.3% -1.1% 1.2% 0.2% 0.0% 0.1%
Index-linked bonds	0.0%	0.0% <	> 0.0%	<>	0.0%
Conventional government bonds	24.3%	24.2% \	-0.1%	^	0.7%
Corporate bonds	10.7%	11.1%	0.4%	~	-6.9%
Emerging market debt	0.9%	0.0%	-0.9%	<>	0.0%
Private equity	0.3%	0.3% <	> 0.0%	<>	0.0%
Alternative investment strategies	9.5%	10.1% /	\ 0.6%	^	1.2%
Property	0.0%	0.0% <	> 0.0%	<>	0.0%
Infrastructure	0.5%	0.4%	-0.1%	~	-0.1%
Commodities	3.7%	1.9%	-1.7%	~	-1.8%
Cash	15.2%	14.3%	-0.8%	^	3.7%





INVESTMENT OUTLOOK

THE US ECONOMY IS STEAMING AHEAD AND THIS SEEMS LIKELY TO CONTINUE INTO 2025, ALTHOUGH IT MAY START TO COOL AS THE YEAR WEARS ON.

The big question is whether inflation will remain low enough for the US central bank to cut its benchmark overnight interest rate by the half percentage point or so that investors want to see by the end of the year (which would take it to 4.0%).

As for everywhere else, the economic situation is far from rosy. This divergence in economic strength has already led to big shifts in currencies: a strong dollar versus virtually all other currencies. One outlier in 2024 was the pound, which actually held its own as investors became sceptical about the Bank of England's ability to cut rates as much as it suggested (see chart). But that strength unravelled quickly in the final quarter and continued in the early days of 2025, as sterling fell along with other big, advanced currencies. Will this dollar strength continue?

STERLING HELD ITS OWN AGAINST THE DOLLAR IN 2024, UNLIKE ITS PEERS

G-10 currencies against the US dollar



Source: FactSet; currencies' exchange rates against the US dollar, indexed to 100 at 31 Dec 2023, data to 10 Jan 2025

The dollar should remain strong if investors continue to assume that US interest rates will stay higher and fall more slowly than other major countries. That's because money tends to flow to places where the rate of return is highest for a given risk. At the moment, the US has a high risk-free rate and the strongest economy with the most opportunities for profits. That attracts cash from around the world, meaning people sell euros, pesos and pounds to buy dollars so they can get in on the action.

For the US, the big risk is that resurgent inflation and an economy that keeps growing at a pace that could be unsustainably fast prevents the Fed from cutting rates at all. Or, even worse, pushes the Fed to resume *increasing* rates. That would likely send the prices of bonds and stocks alike slumping — and not just in America — as investors decide that it's better to sell assets and keep their money in cash. But we are confident that inflation will remain in check without the Fed needing to step in with

WANT TO HEAR MORE FROM THE TEAM

THE SHARPE END PODCAST A MULTI-ASSET INVESTING PODCAST



The Sharpe End lets you be a fly on the wall for frank and informal conversations the team are having on the desk about recent events and how they impact their funds.

Available on all major podcasting platforms. New episodes monthly.

Listen and subscribe here: linktr.ee/thesharpeend



Scan to listen to The Sharpe End podcast.



Rathbones Asset Management Limited is authorised and regulated by the Financial Conduct Authority and a member of The Investment Association. A member of the Rathbones Group Plc. Registered office: 30 Gresham Street. London EC2V 7QN. Registered in England No. 02376568.

Call

020 7399 0399 Lines open 9.00-17.00

Visit

rathbonesam.com


Email

ram@rathbones.com

Address

Rathbones Asset Management Limited 30 Gresham Street, London EC2V 7QN





in Rathbones Asset Management